

HOME APPLIANCES

- GERMAN INNOVATION





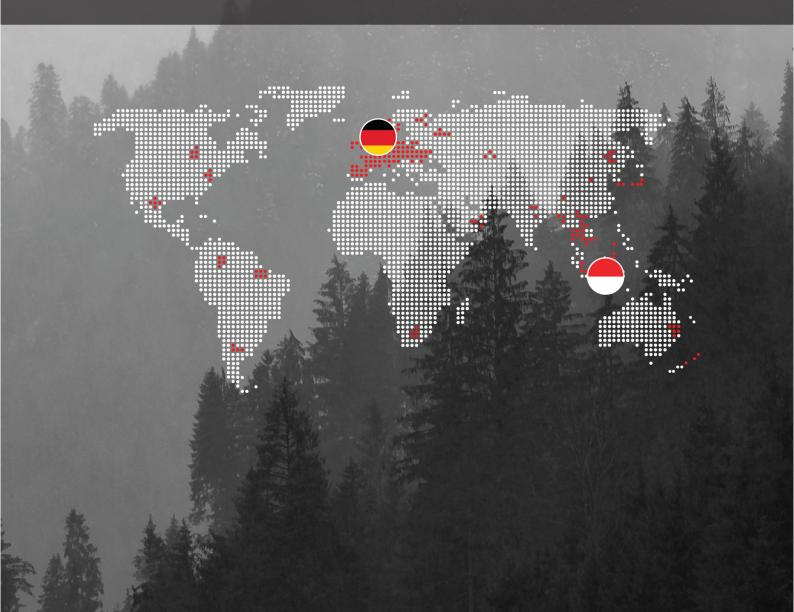


HÄFELE FUNCTIONALITY: GETTING THE BEST FROM YOUR KITCHEN

All of our kitchen products bring an easy lifestyle to your family by creating a quality environment. With our innovative, technical perfect and stylish products Häfele aims to become a one stop service center for the definition of a perfect kitchen design.

HÄFELE WORLDWIDE

Häfele's Headquater is located in Nagold, Black Forest, Germany with a 100 % private ownership. Häfele is the leading company in the distribution field of furniture fittings and architectural hardware. The Häfele Group international sales centres are characterized by a unique product range concept in the furniture fitting and architectural hardware sector, as well as individual consultancy and comprehensive logistic systems. Häfele employs a workforce of around 4,700 people worldwide working in 37 countries on 5 continents.



Contents



Hob

Page 06



Hood

Page

10



Oven & Microwave

Page 16



Dishwasher

Page **20**



Cooling

Page **22**



Small Domestic Appliances & Cookware

Page **26**



Sink

Page 30



Taps

Page 34

Häfele Appliances products play a major role in transforming the way customers perform their daily household chores from cooking to cleaning. Our endeavour is to bring sheer joy of cooking and that is why we thoughtfully design our products to stand on the values of Innovation, Design, Functionally and Trust.

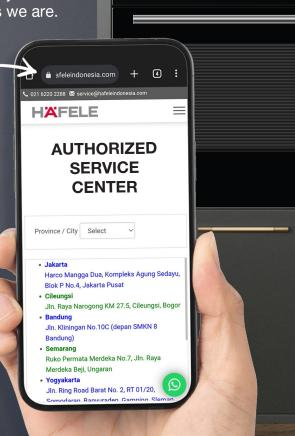
Häfele recognise the importance of quality, function and design when it comes to making appliances. That's why we have launched the Häfele Warranty Products across all of the appliances products that we manufacture or bring to you under the Häfele brand name.

Our products have met our quality standards and have been tested according to the relevant industry certification, to the point that we are now happy to guarantee that the product will function as intended with no loss of operating quality. We are confident in our range of products, and we want you to be as confident when you use our products for your customer as we are.



We give you some aftersales services for our appliances products. Scan this QR Code to find out more!

service.hafeleindonesia.com







HOB

Gas, induction, or something in between? Rest assured to find what you are looking for with Häfele's fantastic range of hobs and enjoy their amazing features: sleek design, durable Schott Ceran ceramic glass top, stop & go function, booster function, bridge function, etc.



2 Years Warranty



Battery Ignition



Hob dimension
Width: 30cm, 60cm, 75cm & 90cm

| 60 | 75 | 90 |
| 60 | CM | CM |



Residual Heat Indicator



Automatic Pan Recognition Sensor



Child Safety Lock



Slider Control



Flame Failure Safety Device



Touch Control



Timer



Booster Function



Bridge Function



INDUCTION HOB



SMART POP UP COMBI

495.06.398















Built-in Induction Hob with Extractor Schott Ceramic Glass 4 Induction Zones with 2 Bridge Zones **Touch Control** 9 Power Level Total Hob Power 7400 W Hood Airflow 580m3/h Hood Power 250 W Product: 770 x 515 mm

Cut-Out: 737 x 492 mm



LAMBARD

533.66.480



Schott Ceramic Glass 4 Induction Zones with 2 Bridge Zones Touch + Sliding Control 9 Power Level Total Power 7200 W Product: 590 x 520 mm Cut-Out: 560 x 490 mm



AMALIA

495.06.161







3 Induction Zones Touch Control 9 Power Level Total Power 7100 W Product: 590 x 520 mm Cut-Out: 565 x 495 mm



MÜLLER

495.06.162





Schott Ceramic Glass 2 Induction Zones Touch + Sliding Control 9 Power Level

Total Power 3500 W Product: 290 x 520 mm Cut-Out: 265 x 495 mm









GAS HOB



BAYERN 4.90

538.66.708



Full Brass Burner

2 x Triple Ring Burner 5.0 kW

2 x Dual Ring Burner 1.5 kW

Round Cast Iron Pan Support

Metal Knobs

8 mm Bevelled Edge Tempered Glass

Product: 900 x 520 mm Cut-Out: 825 x 475 mm



SAXONY 3.80

538.66.720



Full Brass Burner

2 x Triple Ring Burner 5 kW

1 x Dual Ring Burner 1.7 kW

Round Cast Iron Pan Support

Metal Knobs

8 mm Bevelled Edge Tempered Glass

Product: 780 x 450 mm Cut-Out: 650 x 350 mm



HESSEN 2.75

538.66.364



Aluminum Burner

2 x Dual Ring Burner 4.7 kW

Square Cast Iron Pan Support

Metal Knobs

7 mm Straight Edge Tempered Glass

Product: 750 x 450 mm

Cut-Out: 650 x 350 mm



BAYERN 4.60

538.66.701



Full Brass Burner

1 x Triple Ring Burner 5.0 kW

3 x Dual Ring Burner 1.5 kW

Round Cast Iron Pan Support

Metal Knobs

8 mm Bevelled Edge Tempered Glass

Product: 600 x 520 mm Cut-Out: 555 x 475 mm



BAVARIA 2.80

538.66.347





Mix Brass Burner

2 x Triple Ring Burner 4.8 kW

Square Cast Iron Pan Support

Metal Knobs

8 mm Bevelled Edge Tempered Glass

Product: 780 x 450 mm Cut-Out: 685 x 405 mm



JENA 2.80

538.66.587



Mix Brass Burner 2 x Triple Ring Burner 5 kW

Round Enameled Pan Support

Metal Knobs

8 mm Straight Edge Tempered Glass

Product: 780 x 450 mm

Cut-Out: 650 x 350 mm



BRANDENBURG 3.80

538.66.357



Mix Brass Burner

2 x Triple Ring Burner 4.9 kW

1 x Dual Ring Burner 1.7 kW

Square Cast Iron Pan Support

Metal Knobs

8 mm Bevelled Edge Tempered Glass

Product: 780 x 450 mm Cut-Out: 685 x 405 mm



KIEL 2.80

538.66.567



Full Brass Burner

2 x Triple Ring Burner 5 kW

Round Cast Iron Pan Support

Metal Knobs

8 mm Bevelled Edge Tempered Glass

Product: 780 x 450 mm Cut-Out: 650 x 350 mm



RHEINLAND 2.75

538.66.334



Aluminum Burner

2 x Dual Ring Burner 4.5 kW Round Enameled Pan Support

Metal Knobs

7 mm Straight Edge Tempered Glass

Product: 730 x 420 mm

Cut-Out: 650 x 350 mm

GAS HOB



BADEN-WURTTEMBERG 2.30

538.66.380



Mix Brass Burner

1 x Triple Ring Burner 4.3 kW

1 x Dual Ring Burner 1.7 kW

Square Cast Iron Pan Support

Metal Knobs

8 mm Straight Edge Tempered Glass

Product: 300 x 520 mm Cut-Out: 265 x 475 mm



HANNOVER 2.30

538.66.710





Mix Brass Burner

1 x Triple Ring Burner 4.3 kW

1 x Dual Ring Burner 1.7 kW

Round Enameled Pan Support Metal Knobs

8 mm Straight Edge Tempered Glass

Product: 300 x 520 mm Cut-Out: 265 x 475 mm



BADEN 1.30

538.66.370





Mix Brass Burner


1 x Triple Ring Burner 4.2 kW

Square Cast Iron Pan Support

Metal Knobs

8 mm Straight Edge Tempered Glass

Product: 300 x 520 mm Cut-Out: 265 x 475 mm





HOOD

Your kitchen cannot go wrong with a good hood. Be it the popular wall-mounted or the space-saving telescopic, Häfele's hoods are made with European quality standards to help keep "the heart of your home" clean and pleasant all year round.



2 Years Warranty



Timer



Hood dimension
Width: 60cm, 70cm & 90cm



LED Display



Touch Control



Booster Function



Gesture Control



Remote Control



Push Button Control



LED Light



DOWNDRAFT HOOD




Downdraft Hood
Touch Control
3 Speed Levels + Boost
Motor Power 289 W
Lamp Power 1 x 14 W Incandescent
Air Flow 950 m3/h
Al Grease Filter + Charcoal Filter
Ventilation: Ducted and Recirculation
Product: 875 x 120 x 1042 mm
Cut-Out: 842 x 100 mm

CEILING HOOD



Ceiling Hood
Remote Control
6 Speed Levels
Motor Power 226 W
Lamp Power 3 x 2.2 W LED
Air Flow 808 m3/h
Al Grease Filter + Filtering Kit
Ventilation: Ducted and Recirculation
Product: 900 x 600 x 214 mm
Cut-Out: 880 x 580 mm





CHIMNEY HOOD



HEMER 90

538.81.753









Wall Chimney Hood Gesture + Touch Control 3 Speed Levels + Boost Motor Power 140 W (BLDC Motor) Lamp Power 2 x 1.5 W LED Air Flow 1030 m3/h Filterless Hood Ventilation: Ducted

Product: 895 x 380 x 986 mm Chimney Height: 505 - 1040 mm



REGENSBURG 90

538.81.574







Island Chimney Hood 3 Speed Levels Motor Power 290 W Lamp Power 2 x 2 W LED Air Flow 800 m3/h Al Grease Filter (5 Layers) Ventilation: Ducted Product: 900 x 500 x 450 mm Chimney Height: 600 - 1200 mm



DORTMUND 90

495.38.241







Wall Chimney Hood Touch Control 3 Speed Levels Motor Power 380 W Lamp Power 2 x 1.5 LED Air Flow 1000 m3/h

Al Grease Filter + Charcoal Filter (532.84.924) Ventilation: Ducted

Product: 895 x 500 x 60 mm Chimney Height: 555 - 990 mm



FREIBURG 90

495.38.237





Wall Chimney Hood Push Button Control 3 Speed Levels Motor Power 230 W Lamp Power 2 x 1.5 LED Air Flow 1200 m3/h Al Grease Filter + Charcoal Filter (532.84.924) Ventilation: Ducted

Product: 895 x 500 x 60 mm Chimney Height: 520 - 970 mm



FRANKFURT 90

495.38.348





Wall Chimney Hood Push Button Control 3 Speed Levels Motor Power 230 W Lamp Power 2 x 1.5 LED Air Flow 800 m3/h Al Grease Filter + Charcoal Filter (532.84.924) Ventilation: Ducted Product: 895 x 470 x 67 mm Chimney Height: 448 - 998 mm



TELESCOPIC HOOD



STUTTGART 90

539.81.075





Telescopic Hood Soft Button Control 3 Speed Levels Motor Power 260 W Lamp Power 2 x 2.5 LED Air Flow 950 m3/h Al Grease Filter + Charcoal Filter Ventilation: Ducted and Recirculation Product: 898 x 455 x 319 mm



KÖLN 90

539.81.085





Telescopic Hood Soft Button Control 3 Speed Levels Motor Power 150 W Lamp Power 2 x 2.5 LED Air Flow 500 m3/h Al Grease Filter + Charcoal Filter Ventilation: Ducted and Recirculation Product: 898 x 455 x 211 mm



BERLIN 60

495.38.253





Telescopic Hood Switch Button Control 2 Speed Levels Motor Power 65 W Lamp Power 2 x 40 Bulb Air Flow 700 m3/h

Al Grease Filter + Charcoal Filter (532.84.970) Ventilation: Ducted and Recirculation Product: 595 x 463 x 225 mm



HAMBURG 60

495.38.252



Telescopic Hood Switch Button Control 2 Speed Levels Motor Power 65 W Lamp Power 2 x 40 Bulb Air Flow 700 m3/h Al Grease Filter + Charcoal Filter (532.84.970) Ventilation: Ducted and Recirculation





SLIM HOOD



BONN 90

538.86.103



Slim Hood Touch Control 3 Speed Levels Motor Power 200 W

Lamp Power 1 x 2 W LED Air Flow 700 m3/h

Al Grease Filter + Charcoal Filter (532.84.924) Ventilation: Ducted and Recirculation

Product: 895 x 480 x 100 mm



MAINZ 70

538.87.787





Slim Hood Touch Control 3 Speed Levels Motor Power 200 W Lamp Power 1 x 1.5 W LED Air Flow 500 m3/h

Al Grease Filter + Charcoal Filter (532.76.427) Ventilation: Ducted and Recirculation

Product: 700 x 485 x 102 mm



LEIPZIG 60

538.87.792





Slim Hood Push Button Control 3 Speed Levels Motor Power 200 W Lamp Power 1 x 1.5 W LED Air Flow 500 m3/h

Al Grease Filter + Charcoal Filter (532.76.427) Ventilation: Ducted and Recirculation

Product: 500 x 480 x 102 mm



BREMEN 60

495.38.349






Slim Hood Push Button Control 3 Speed Levels Motor Power 190 W Lamp Power 1 x 40 W Incandescent Air Flow 560 m3/h Al Grease Filter + Charcoal Filter (532.84.924) Ventilation: Ducted and Recirculation

Product: 595 x 495 x 135 mm







OVEN & MICROWAVE OVEN

From warming, thawing to cooking a full course for a special dinner, everything can be done quickly and well with a quality oven. No doubts. All left is to find which one suits you best from our extensive collections of ovens and microwave ovens.



2 Years Warranty



Dimension Width: 60cm



Touch Control



TFT Display



Rotisserie



Meat Probe



Cool Touch Door

Equipped with Quadruple Glazed Doors, more heat in the oven and "safe to touch" external temperatures.



Energy Efficiency Rating

Rated A or higher under the European energy efficiency rating (on the scale of E to A+++), ensuring optimal efficiency.



Defrost



LED Light



Pyrolytic Cleaning

Self-clean by heat, when the inside temperature reaches 500°C, grease and food soils are burned off and decomposed.



Steam Cleaning

Self-clean by steam, when the inside temperature is heat to around 90°C to boil about 250 ml of water in 30 minutes. This will soften dirts and making them easy to clean.



Child Safety Lock

Simply press the key lock for 4 seconds to disable all functions. It is the most reliable safety feature for ovens.



Timer

Set cooking time as you like. Will automatically switch off once the timing ends.

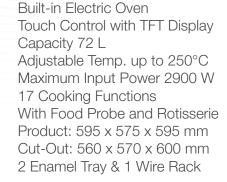


DISPLAY OVEN



GARNET

538.61.491



















BUILT-IN OVEN COMBI



PIRUS GLATT

538.01.431

Built-In Combi Microwave and Grill Oven Touch + Sliding Control with LED Display Capacity 50 L

Microwave Output Power 900 W Maximum Input Power 3000 W 13 Auto Menu Programs 5 Microwave Power Levels Product: 595 x 568 x 454 mm Cut-Out: 560 x 550 x 450 mm 1 Enamel Tray & 1 Wire Rack



EMERALD WARM

538.01.341

Built-In Combi Microwave Steam Oven Touch Control with LED Display Capacity 34 L Microwave Output Power 900 W

Maximum Input Power 3300 W 6 Combination Modes 5 Microwave Power Levels Product: 595 x 525 x 454 mm Cut-Out: 560 x 550 x 450 mm 1 Glass Tray & 1 Wire Rack



BUILT-IN OVEN



SAPHIER BEAUTY

538.01.281

Built-in Electric Oven Touch Control with LED Display Capacity 70 L Adjustable Temp. up to 250°C Maximum Input Power 3000 W 9 Cooking Functions With Food Probe and Rotisserie Product: 595 x 575 x 595 mm Cut-Out: 560 x 570 x 600 mm 1 Enamel Tray & 1 Wire Rack



TOPAZ BEAUTY

538.01.271

Built-in Electric Oven Mechanical Knob Control Capacity 65 L Adjustable Temp. up to 250°C Maximum Input Power 3000 W 7 Cooking Functions Adjustable Timer up to 120 min Product: 595 x 575 x 595 mm Cut-Out: 560 x 570 x 600 mm 1 Enamel Tray & 1 Wire Rack





BUILT-IN MICROWAVE OVEN



SAPHIER WINZIG

538.31.340

Built-in Microwave Oven with Grill Touch Control with LED Display Capacity 25 L

Microwave Output Power 900 W Grill Input Power 1000 W 6 Auto Menu Programs 5 Microwave Power Levels Product: 595 x 468 x 388 mm Cut-Out: 560 x 500 x 380 mm

Accessories: 1 Glass Turntable & 1 Wire Rack





TOPAZ WINZIG

538.31.300

Built-in Microwave Oven with Grill Mechanical Knob Control Capacity 20 L Microwave Output Power 900 W Grill Input Power 1000 W 9 Cooking Functions 5 Microwave Power Levels Product: 595 x 468 x 388 mm Cut-Out: 560 x 500 x 382 mm 1 Glass Turntable & 1 Wire Rack



FREE-STANDING MICROWAVE



PEARL

538.31.150

Freestanding Microwave
Mechanical Knob + Push Button Control
Capacity 25 L
Microwave Output Power 900 W
Grill Input Power 1000 W
3 Combination Modes
5 Microwave Power Levels
Product: 512 x 504 x 305 mm
Accessories: 1 Glass Turntable & 1 Wire
Rack Accessories: 1 Glass Turntable
& 1 Wire Rack



CHARMY

495.06.432

Freestanding Microwave
Mechanical Knob Control
Capacity 20 L
Microwave Output Power 700 W
Cooking End Signal
Kitchen Timer
5 Microwave Power Levels
Product: 440x 358 x 258 mm
Accessories: 1 Glass Turntable & 1 Wire Rack

WARMING DRAWER



STALLION

538.51.830

Warming Drawer Touch Control Capacity 22 L Power 810 W Push to Open

Program: Cup, Plates, Food Warming

Temperature 50 - 85° Product: 595 x 541 x 141 mm









DISHWASHER

Chores should not be a burden, now that you have the right appliances to do them. Why not save time and energy from all the tedious jobs of cleaning, scrubbing and drying dirty dishes with one of our diswashers? From countertop to semi-integrated dishwashers, we cater to different needs and more.



2 Years Warranty



Extra Drying



Energy Efficiency Class



Extra Rinse



Eco Program



Extra Hygiene



Overflow and Leakage Protection



Extra Silent



30-Minute Quick Program



Timer



BUILT-IN DISHWASHER



Built-In Dishwasher
Touch Control
15 Place Settings
Power 1760 - 2100 W
6 Washing Programs
3 Layer Adjustable Basket
Water Pressure 0.4 - 10 bar
Product: 598 x 550 x 815 mm
Cut-Out: 600 x 580 x 820 mm

CYCLONE-1

539.20.030















FREE-STANDING DISHWASHER



CYCLONE-2

538.21.200

Freestanding Dishwasher
Push Button Control
15 Place Settings
Power 1930 W
8 Washing Programs
3 Layer Adjustable Basket
Water Pressure 0.4 - 10 bar
Product: 598 x 610 x 845 mm





















CYCLONE MINI

539.20.601

Tabletop Dishwasher
Touch Control
6 Place Settings
Power 1170 W
7 Washing Programs
Dish and Cutlery Basket
Water Pressure 0.4 - 10 bar
Product: 550 x 514 x 438 mm

















COOLING

A technologically advanced appliance designed for maximum energy efficiency. It combines smart features like Intelligent inverter compressor, supercooling system, touch control and eco-friendly cooling systems, helping you reduce energy consumption and minimize your environmental footprint while keeping your food and beverages freshly organized.



2 Years Warranty



Supercooling & Superfreezing



10 Years Compressor Warranty for Refrigerator



Touch Control with LED Display



Dual Inverter Cooling System



Holiday Mode



Multi-zone Cooling



Child Lock



Multi-air Flow



Total No Frost



Adaptive Humidity Control



Huge Convertible Zone

REFRIGERATOR



ICELAND

534.14.180















Multidoor Refrigerator Touch Control Total Gross Capacity 586 L Twist Ice Maker Intelligent Inverter Compressor Supercooling and Superfreezing System Energy Saver and Holiday Modes Tempered Glass Shelves Defrost Power 164 W Product: 910 x 690 x 1905 mm





ALASKA

534.14.170















Side-by-Side Refrigerator Touch Control Total Gross Capacity 563 L Water Dispenser Intelligent Inverter Compressor Supercooling and Superfreezing System Energy Saver and Holiday Modes Tempered Glass Shelves Defrost Power 240 W Product: 909 x 660 x 1770 mm







WINE COOLER



ALPEN 116

539.15.090







Dual Cooling Zone Wine Cooler Capacity 350 L / 116 Standard Bottles Touch Control LED Light Wooden Shelves Built-in and Freestanding Installation Temperature 5-10°C (upper), 10-18°C (lower) Product: 595 x 680 x 1397 mm



SIERRA 73

539.15.081







Dual Cooling Zone Wine Cooler Capacity 200 L / 73 Standard Bottles Touch Control LED Light Wooden Shelves Freestanding Installation Temperature 5-10°C (upper), 10-18°C (lower)

Product: 595 x 580 x 1275 mm



ELBRUS 46

539.15.100







Dual Cooling Zone Wine Cooler Capacity 150 L / 46 Standard Bottles Touch Control LED Light Wooden Shelves Built-in and Freestanding Installation Temperature 5-10°C (upper), 10-18°C (lower) Power 90 W Product: 595 x 570 x 860 mm



TAUNUS 45

539.15.080







Dual Cooling Zone Wine Cooler

Product: 595 x 580 x 840 mm

Capacity 120 L / 45 Standard Bottles Touch Control LED Light Wooden Shelves Freestanding Installation Temperature 5-10°C (upper), 10-18°C (lower) Power 90 W



ETNA

539.15.141







Single Cooling Zone Wine Cooler Capacity 62 L / 21 Standard Bottles Touch Control LED Light Wooden Shelves Freestanding Installation Temperature 5-18°C Power 90 W Product: 295 x 570 x 888 mm

MINIBAR & BEVERAGE COC



DENALI

538.11.500







Minibar Capacity 42 L Touch Control LED Light Wire Shelves Freestanding Installation Temperature 12-18°C Power 50 W (Thermoelectric) Extra Silent Product: 420 x 425 x 508 mm



FUJI 161

539.15.110







Beverage Cooler Capacity 150 L / 21 Cans Touch Control LED Light Wire Shelves Built-in and Freestanding Installation Temperature 3-10°C Power 90 W Product: 595 x 570 x 860 mm



SMALL DOMESTIC APPLIANCES & COOKWARE



SMALL DOMESTIC APPLIANCES



FERD

533.66.490

Portable Induction Cooker Touch Control with LED Display 8 Auto Cooking Menu Cooking Timer up to 180 minutes 9 Power Level Maximum Power 2000 W Free Stainless Steel Induction Pot Product: 280 x 350 x 45 mm



HARBEN

535.43.719

Air Fryer Oven
Touch Control with LED Display
Capacity 11 L
Temperature Setting 65 - 200°C
Timer 0-60 minutes
Power 2000 W
8 Auto Cooking Menus
Product: 324 x 339 x 377 mm
Accesories: Rottiserie, Rotating Basket,
BBQ Skewer



HANZ

535.43.717

Air Fryer
Touch Control with LED Display
Capacity 5 L
Temperature Setting 80 - 200°C
Timer 0-60 minutes
Power 2000 W
8 Auto Cooking Menus
Product: 380 x 380 x 363mm



U-KAFFEE

535.43.026

Espresso Coffee Maker
Push Button Control
Water Tank Capacity 1 L
Pump Pressure 15 bar
Thermoblock Heating System
Power 1450 W
Single and Double Cup Espresso
Product: 312 x 139 x 304 mm





COOKWARE



MAGNETIC STAND KNIFE SET

495.34.303

Black Stainless Steel Material Paring Knife 3.5" Utility Knife 5" Bread Knife 8" Chef Knife 8" Slicer Knife 8" Magnet Stand



CASSEROLE POT

495.34.621

Induction Bottom
Forged Aluminum Material
Bakelite Handle with Silicone Oil
White Marble Inside
Heat Resistant Painting Outside
Product: Ø24 x 12 cm



CERAMIC KNIFE SET

495.34.319

Ceramic Blade and Acrylic Stand Paring Knife 3" Utility Knife 4" Chef Knife 5" Chef Knife 6" Ceramic Peeler Stand Holder



WOK PAN

495.34.623

Induction Bottom
Forged Aluminum Material
Bakelite Handle with Silicone Oil
White Marble Inside
Heat Resistant Painting Outside
Product: Ø28 x 8.1 cm



Saucepan Ø16 cm with Lid

Frypan Ø20 cm without Lid

Casserole Pot Ø18 cm with Lid

Casserole Pot Ø24 cm with Lid

PREMIUM

495.34.304

Induction Bottom

COOKWARE SET

SAUCE PAN

495.34.620

Induction Bottom
Forged Aluminum Material
Bakelite Handle with Silicone Oil
White Marble Inside
Heat Resistant Painting Outside
Product: Ø18 x 9 cm



FRY PAN

495.34.622

Induction Bottom
Forged Aluminum Material
Bakelite Handle with Silicone Oil
White Marble Inside
Heat Resistant Painting Outside
Product: Ø24 x 5 cm





GRANSILK

Silky-smooth premium finish will be even better at handling whatever you can throw at them in the future. With an improved formula, the premium finish is now even easier to clean as ever, even more robust, even more elastic and even more versatile.



Micro-fine Quartz®

Micro fine quartz sand for unbeatable cleanability with silky premium finish. Optimal the chemical structure slightly to be more resistant to impact.



Anti-bacteria®

Non-porous finish leaves no place for bacteria t thrive



Heat Resistant



Stain Resistant



Impact Resistant



Food Safe



Extremely Durable



Dirt Repellent



Odor Free

GRANSTONE

With a stony and slightly rough finish, Hafele Granstone is synonymous with innovation and is a trend-setter among sinks. It's robust quality also ensures the long-lasting usage

















How to Choose Your Sink?

UNDER-MOUNT VS TOP-MOUNT

Since all of its edges are "hidden" under your countertop, an undermount sink will make your kitchen look seamless and elegant. However, top-mount sinks are still preferred by many thanks to the simplicity of installation and unlimited choices of countertop materials.





SIZE

Sinks these days are 15-20 cm deep on average. You may need a deep sink, if you frequently wash many dishes and big pots and pans, or prepare a lot of foods at one time.



DESIGN

A single-bowl makes it easy to clean big pans and pots or prepare a large amount of foods, while a double-bowl sink is best when you want to separate dishwashing and food preparation zones. However, if you prefer to wash dishes by hand, you will need a sink with a drainer helping your dishes dried and protecting your countertop from water splashes.











MATERIAL

Of the two most popular sink materials, quartz compoite is resistant to bacteria, heat, and scratches. Requiring low maintenance, quartz sinks also come with many colors such as grey and anthracite. Stainless steel sinks, on the other hand, are best for those who love traditional style and want to save money as well as maintenance efforts during use.

QUALITY CERTIFICATES

All Häfele sinks and taps have successfully passed performance tests and quality assurance tests that are strictly set based on various mandatory requirements in order to make sure that our products meet international as well as national quality standards.













GRANSILK



KONSTANZ

570.35.340

Material: Granite

Bowl depth: 140 / 230mm

Dimensions (L x W): 1140 x 460mm Full set accessories: Wooden chopping, steel colander, steel basket, steel tray

Packing: Full set with waste kit

(including siphon)

GRANSTONE



MÜRITZ

Material: Granite

(including siphone)

570.97.220







Bowl depth: 180/180mm Dimensions (L x W): 1160 x 500mm Number of bowls: 2.0 Bowl sinks with drainer Packing: Full set with waste kit



STARNBERG

570.35.360







Material: Granite Bowl depth: 204mm Dimensions (L x W): 1160 x 500mm Number of bowls: 2.0 Bowl sinks with drainer

Packing: Full set with waste kit (including siphone)



ALPSEE

570.36.300 570.36.500









Material: Granite Bowl depth: 200mm Dimensions (L x W): 860 x 500mm Number of bowls: 2.0 Bowl sinks Packing: Full set with waste kit (including siphone)



AMMERSEE

570.30.310







Material: Granite Bowl depth: 200mm Dimensions (L x W): 750 x 456mm Number of bowls: 2.0 Bowl sinks Packing: Full set with waste kit (including siphone)



HALLSTATT

570.36.350







Material: Granite Bowl depth: 220mm Dimensions (L x W): 1000 x 500mm Number of bowls: 1.0 Bowl sink

with drainer

Packing: Full set with waste kit

(including siphone)



BALATON

570.32.330







Material: Granite Bowl depth: 180mm

Dimensions (L x W): 1000 x 500mm Number of bowls: 1.0 Bowl sink Packing: Full set with waste kit (including siphone)



GRANSTONE



GENEVA

570.30.300 570.30.500









Material: Granite Bowl depth: 200mm Dimensions (L x W): 750 x 456mm Number of bowls: 1.0 Bowl sink Packing: Full set with waste kit (including siphone)











Material: Granite Bowl depth: 200mm

Dimensions (L x W): 550 x 430mm Number of bowls: 1.0 Bowl sink Packing: Full set with waste kit (including siphone)











DESIGNED FOR THE HEART OF YOUR HOME





TAPS

A perfect tap has to suit your daily needs along with the style of your kitchen and sink.



Durable Finish

Multi-layered chrome coating technology StarShine ensures the surface is bright and clean for a long time while not easy to scratch



Easy Clean

The fully-glazed surface makes it easier for cleaning and prevents the accumulation of germs and deposits



Pull-Out Spray Head



360° Swivel Range



Flexible Spout



Aerated Stream



Spray Stream



Hot/Cold Water Tap







NIAGARA

570.56.300

Full brass body **NEOPERL** aerator Cold & hot water mixer Swivel spout, flexible spray head UWS-Unpolluted Water System Packing: Full set (hose included) Power coated













VICTORIA

577.70.021













Pull-Down Kitchen Mixer Tap Stainless Steel SUS304 Body and Handle Swivel Spout with Pull-Down Sprayer Ceramic Disc Cartridge Brushed Stainless Finish Stream and Spray Water Output Including 2 pcs Flexible Hoses



TRIBERG

566.64.361









Full brass body, zinc alloy handle NEOPERL aerator Brass spout Cold & hot water mixer Packing: Full set (hose included)



TRIBERG

566.64.561







Full brass body, zinc alloy handle NEOPERL aerator Brass spout Cold & hot water mixer Packing: Full set (hose included)



YOSEMITE

566.64.371







Full brass body, zinc alloy handle NEOPERL aerator Brass spout Cold & hot water mixer Packing: Full set (hose included)



YOSEMITE

566.64.571







Full brass body, zinc alloy handle NEOPERL aerator Brass spout Cold & hot water mixer Packing: Full set (hose included)



MARMORA

566,64,251









Full brass body, zinc alloy handle NEOPERL aerator SUS spout Cold & hot water mixer Packing: Full set (hose included)



TAPS



GAVARNIE

570.85.011







Full brass body SUS304 stainless steel NEOPERL aerator Cold & hot water mixer Packing: Full set (hose included)



495.50.242







Deck-mounted Kitchen Tap Solid Brass Body Swivel Spout Ceramic Disc Cartridge Matte Black Finish Stream Water Output Cold Water Input



VEIL 495.62.041







Deck-mounted Kitchen Tap Solid Brass Body Swivel Spout Brass Cartridge Chrome Finish Stream Water Output Cold Water Input



JAGALA

570.85.021







Full brass body SUS304 stainless steel NEOPERL aerator Cold & hot water mixer Packing: Full set (hose included)



LEVADA

495.50.240







Wall-mounted Kitchen Tap Solid Brass Body Swivel Spout Ceramic Disc Cartridge Matte Black Finish Stream Water Output Cold Water Input



EDESSA

495.62.042







Deck-mounted Kitchen Tap Solid Brass Body Swivel with Flexible Hose Spout Brass Cartridge Chrome Finish Stream and Spray Water Output Cold Water Input



TORC

566.64.241







Full brass body, zinc alloy handle NEOPERL aerator Brass fixed nut Brass spout Cold & hot water mixer Packing: Full set (hose included)



SILLANS

495.62.040







Wall-mounted Kitchen Tap Solid Brass Body Swivel Spout Brass Cartridge Chrome Finish Stream Water Output Cold Water Input

Our Service Website is Now Online


service.hafeleindonesia.com For Häfele **Home Appliances** & Digital Door Lock HAFELE **Products** 4 afeleindonesia.com COFFEE MAKER 021 6220 2288

 ∞ service@hafeleindonesia.com HAFELE NLEASH YOUR PERFECT BREW **AUTHORIZED** NEWS **SERVICE CENTER NOW OPEN** PEKANBARU Province / City Select Jakarta Harco Mangga Dua, Kompleks Agung Sedayu, Blok P No.4, Jakarta Pusat Cileungsi Jln. Raya Narogong KM 27.5, Cileungsi, Bogor Bandung **SCAN TO** Jln. Kliningan No.10C (depan SMKN 8 **ACTIVATE** Semarang YOUR Ruko Permata Merdeka No.7, Jln. Raya WARRANTY Merdeka Beji, Ungaran Yogyakarta Jln. Ring Road Barat No. 2, RT 01/20,

> DEUTSCHE QUALITÄT SEIT 1923 GERMAN QUALITY, SINCE 1923

GO PAPERLESS!

Download our free e-catalogues and e-brochures, and explore our products everywhere





IMPRINT

This brochure is only intended for use by the recipient. It remains in all respects the property of Häfele.

Reproductions of this brochure in whole or in part, the copying or imitation of any illustrations and the imitation of the layout are strictly prohibited.

The technical descriptions and dimensions in this brochure, also those with the photographs and drawings, are not binding. We reserve the right to make design improvements. All dimensions in mm, unless stated otherwise.

We bear no liability for any misprints or other errors that might occur in the production of the brochure.

All deliveries are made pursuant to Häfele's sales conditions. December 2023

© Copyright by Häfele Indonesia
All rights reserved
Printed in Indonesia



HAFELE

Head Office

Taman Tekno BSD, Jalan tekno V Blok A No.3, Kec. Setu, Kota Tangerang Selatan, Banten 15314 Phone +62 21 7587 8888

Bali

Jalan Bypass Ngurah Rai 120i Kuta Bali 80361 Phone +62 361 764278

Batam, Kepulauan Riau

Orchid Park Business Centre Blok B7 No. 02, 03 & 05 Phone +62 778 4170870 No. Hp/WA +62 811 7778 790

Samarinda, Kalimantan Timur

Jl. PM. Noor No.88, Sempaja Sel, Kalimantan Timur 75119 Phone +62 314 8945 599

Jepara, Jawa Tengah

Jl. Patiunus No.24, Jobokuto I, Jobokuto, Kec. Jepara, Kabupaten Jepara, Jawa Tengah 59416 Phone (0291) 4292900

Pekanbaru

Jl. Riau No. 55 E Simp. Arengka Pekanbaru - Riau Phone +62 812 755 8052 +62 852 6548 5692

Palembang

Jl. Kolonel Atmo No.52-54 A, 1st Floor Palembang - Sumatera Selatan Phone +62 815 3222 7666

Makassar

Ruko Business Park A2/09 Citraland City Losari Kawasan Centerpoint of Indonesia (CPI) Phone +62 852 9980 0327

Hotline 082 333 666 082 Email: info@hafele.co.id

